

FY24

BUD

'23MAR08 AM 9:14 CITY CLERK

# Legislative Budget

### **Budget Committee Presentation Council Chair Tommy Waters** March 8, 2023



**COUNCIL COM. 60** 

### Legislative Branch Overview

#### • Legislative Branch Overview

• Council Chair Tommy Waters

#### • City Council Overview

• Kenny Amazaki

#### • Office of Council Services


Lloyd Yoshioka

#### • Office of the City Clerk

• Glen Takahashi

#### • Office of the City Auditor

• Arushi Kumar



# Legislative Branch Overview

- The legislative branch includes the Honolulu City Council, Office of Council Services, the City Clerk, and the Office of the City Auditor.
- The Legislative Branch's budget appropriation request is \$25,560,876.
- The request reflects an increase of \$933,332 or 3.8% from the current fiscal year, FY2023.

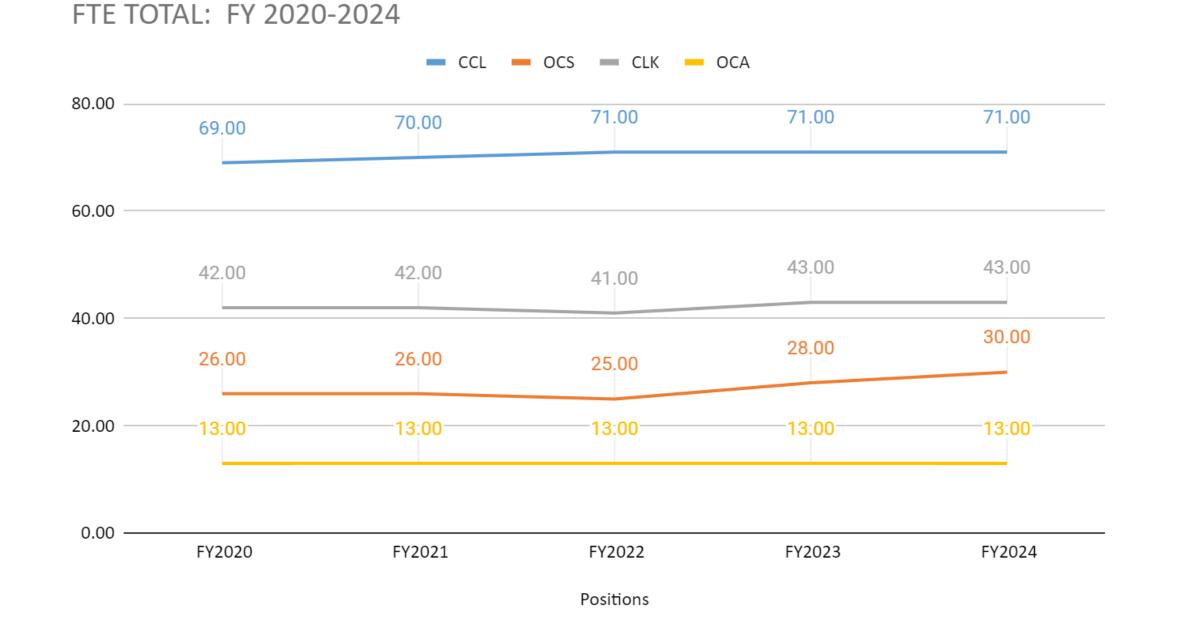
\$ 30,000,000 -	0	anch Budget	1 /		
	\$ 23,918,241	\$ 23,832,418	\$ 23,506,695	\$ 24,627,544	\$ 25,560,876
\$ 20,000,000 -					
5 10,000,000 -					



#### **Legislative Branch Overview**

### Positions

• FTE 157, an increase of two positions from FY2023



### Salaries

- \$12,579,980, an increase of \$607,068 or 5.1% over FY2023
- A 4% salary adjustment for exempt branch personnel
- Salary adjustments and step movements for civil service personnel as negotiated by Collective Bargaining Agreement



### **Current Expenses**

- \$12,980,896 an increase of \$326,264 or 2.6% from FY2023
- Current expenses including provisional activities



Current Expense: FY2020-2024

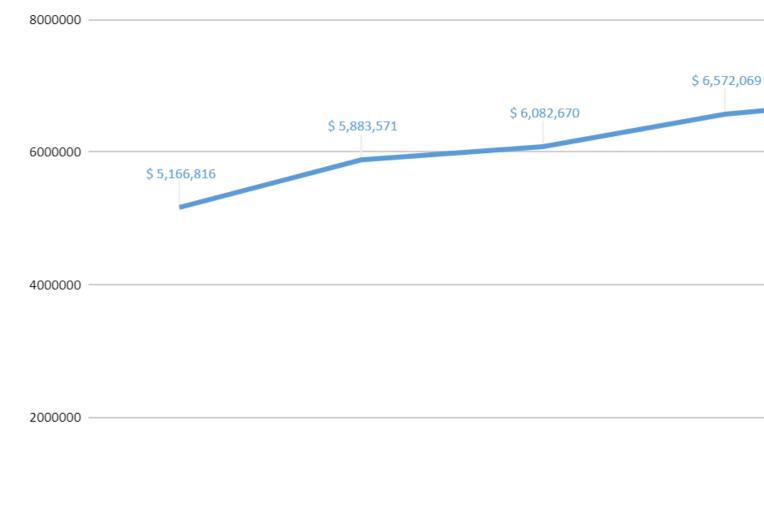
5000000

\$ 12,654,632	\$12,654,632		

### **Provisional Activity**

- \$6,824,382 an increase of \$252,313 or 3.8% from FY2023.
- Health, retirement, unemployment, vacation pay, and FICA costs for branch personnel
- Calculated based on BFS Policy 20.3 recommendations

FY2020



Provisional Activities: FY2020-FY2024

\$6,824,382

#### **Legislative Branch Overview**

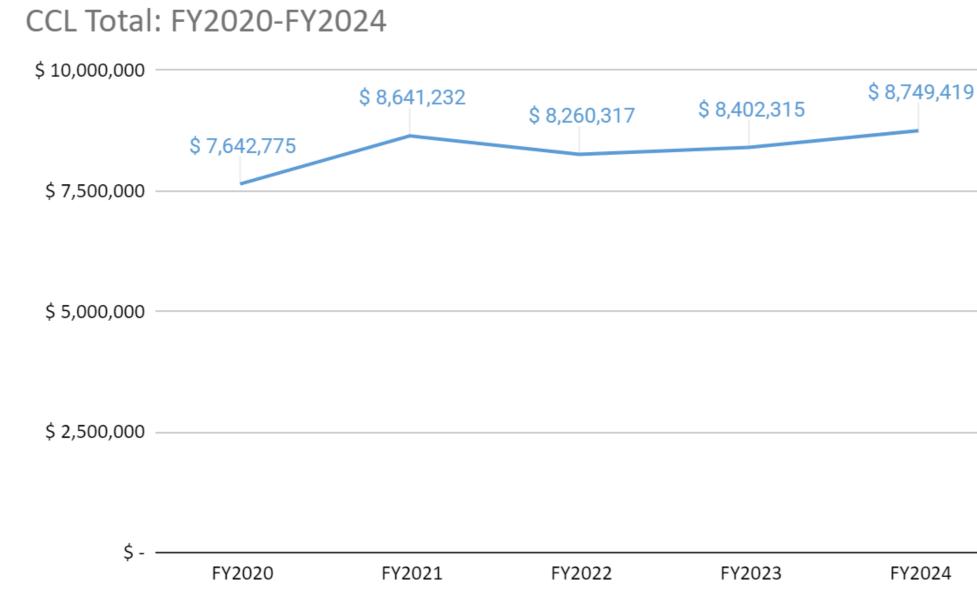
# **Agency Highlights**

- Continued virtual Council and Committee meetings and the receipt of remote and in-person oral testimony
- Telecasting of meetings through honolulucitycouncil.org and 'Olelo 54
- Oversight and guidance on effective use of Federal American Rescue Plan Act funds
- Effective constituent engagement through town halls and outreach events
- Implementation of the Constituent Relationship Management (CRM) software platform
- Continued membership of Hawaii State Association of Counties (HSAC) and National League of Cities (NLC)
- Protected the health, welfare and safety of employees of the Legislative Branch
- Provided district-wide mailers on the approved budget
- Increased public access through modernization of Council website and increased social media presence
- Continued digitization of historical documents
- Enhanced HNLDOCS including online intake for public testimony and associated videoconference registration and automated electronic notification
- Performed various audits, including an audit of Select Management Issues Impacting the City's Ability to Effectively Hire and Sustain Its Workforce, Resolution 22-43, CD1
- Conducted the National Community Survey (NCS)<sup>™</sup> (FY 2022), this is the fourteenth community survey to be conducted for the City and County of Honolulu

# **City Council Overview**


### • FY 2024

- The City Council's budget appropriation request is \$8,749,419.
- The request increased by \$347,104, or 4.13% from the current fiscal year 2023.









#### **CITY COUNCIL**

### • Positions

 $\circ\,$  FTE 71, a decrease of two positions from FY2023  $\,$ 

#### • Salaries

- \$6,141,484 for FY2024
- $\circ~$  Increase of \$236,211 from FY2023
- Salary adjustments of up to 4% for all exempt personnel

#### • Current Expenses

- \$2,607,935 for FY2023
- Increase of \$110,893 or 4.44% from FY2023


## **Office of Council Services**

### • FY 2024

- The Office of Council Services' (OCS) budget appropriation request is \$3,115,049.
- The request increased by \$237,877 or 8.26% from FY2023.

<b>OCS Total:</b> \$ 4,000,000 —	FY2020-F	Y2024			
\$ 3,000,000 —	_\$.2,724,944	\$.2,732,944	\$.2,732,788	\$ 2,877,172	\$ 3,115,049
\$ 2,000,000 —					
\$ 1,000,000 —					
\$	FY2020	FY2021	FY2022	FY2023	FY2024





#### **OFFICE OF COUNCIL SERVICES**

### • Positions

 $\circ~$  FTE 30, an increase of two positions from FY2023

#### • Salaries

- \$2,778,549 for FY2024
- Increase of \$229,227 or 8.99% from FY2023
- Salary adjustments of up to 4% for all exempt personnel

#### • Current Expenses


- \$336,500 for FY2023
- Increase of \$8,650 or 2.63% from FY2023

# **Office of the City Clerk**

#### • FY 2024

- The Office of the City Clerk's (CLK) budget appropriation request is \$4,863,923.
- The request represents a decrease of \$18,888 or a decrease of 0.38% from the current fiscal year, FY2023.

CLK Total:	FY2020-FY	/2024			
\$ 5,000,000 —					
\$ 4,000,000 —	\$ 4,574,671	\$ 4,763,256	\$_4,570,523_	\$ 4,882,811	\$ 4,863,92
\$ 3,000,000 —					
\$ 2,000,000 —					
\$ 1,000,000 —					
\$- —					
	FY2020	FY2021	FY2022	FY2023	FY2024
			CLK		



#### **OFFICE OF THE CITY CLERK**

### Positions

• FTE 43, an increase of two positions from FY2022

#### • Salaries

- \$2,374,355 for FY2024
- Increase of \$61,415 or 2.65% from FY2023
- Salary adjustments based on collective bargaining agreements for regular civil service personnel

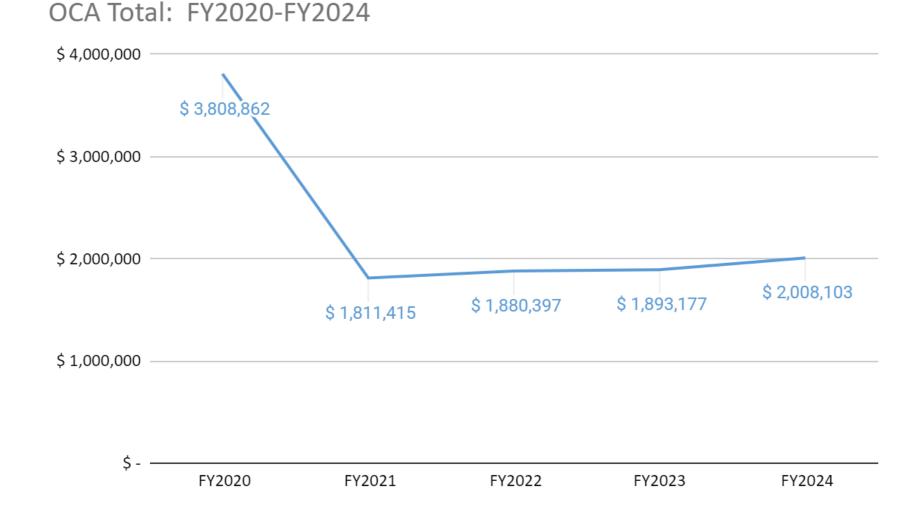
#### • Current Expenses


- \$2,489,568 for FY2024
- Decrease of \$80,303 or 3.24% from FY2023
- Expenses in FY2023 include voting systems/ballots, temporary election staffing, voter information media production for 2024 elections, and Special Duty HPD Security at all Council/Committee Meetings

# **Office of the City Auditor**

### • FY 2024

- The Office of the City Auditor's (OCA) budget appropriation request is \$2,008,103
- The request increased by \$114,926 or 6.07% from FY2023





#### **OFFICE OF THE CITY AUDITOR**

### Positions

• FTE 13, no change from FY2022

#### • Salaries

- \$1,285,592 for FY2024
- Increase of \$80,215 or 6.65% from FY2023
- Includes salary adjustments, incentive and retention program funding.

#### • Current Expenses

- \$687,800 for FY2023
- Decrease of \$5,033 or 0.7% from FY2022



# Mahalo nui!